# **Speed Enforcement Evaluator**

Location: Rockview Terr.

## **Total Percentage of Enforceable Violations**

#### **GPS**:

0' 0.0000 South 0' 0.0000 East

#### **Closest Cross Street:**

Greenbrook Road

#### **Analysis Dates:**

Friday, April 23, 2021 Friday, April 30, 2021

## **Equipment Used:**

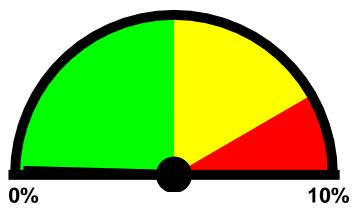
Radar Recorder

## **Installed By:**

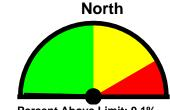
Sgt. Dennis Kardos

## Requested By:

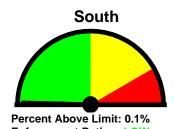
Complaint from resident



**Posted Speed Limit: 25 MPH Percentage Above Limit:** 0.1% **Enforcement Rating:** LOW







	Ent	rorcement	Rating: L	.OW
-		E0.00	04.05	0.5

	Combined													
	1-5	6-10	11-15	16-20	21-25	26-30	31-35	36-40	41-45	46-50	51-55	56-60	61-65	>65
	0	6	365	3961	6339	1554	113	7	3	0	0	0	0	0
85 percentile = 24														

North													
1-5	6-10	11-15	16-20	21-25	26-30	31-35	36-40	41-45	46-50	51-55	56-60	61-65	>65
0	3	115	1379	2835	907	58	4	0	0	0	0	0	0

85 percentile = 25

- 3	South													
	1-5	6-10	11-15	16-20	21-25	26-30	31-35	36-40	41-45	46-50	51-55	56-60	61-65	>65
ĺ	0	3	250	2582	3504	647	55	3	3	0	0	0	0	0
	'.													

85 percentile = 24